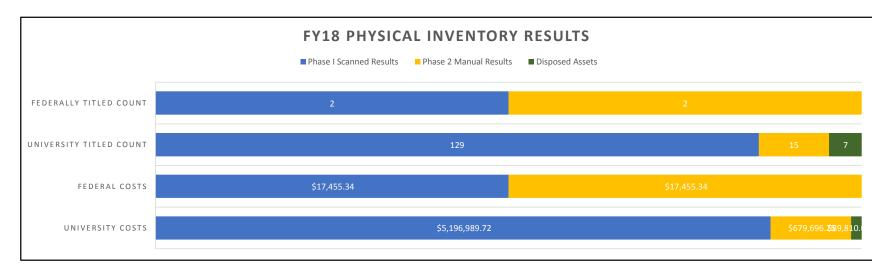
## **FY18 Inventory Results**

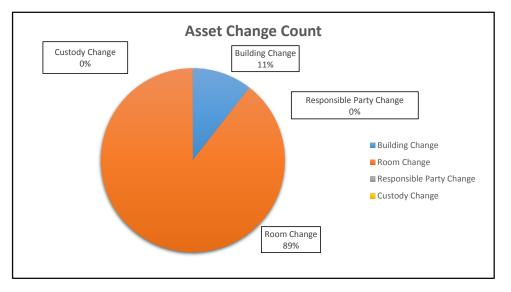
Division	Division Name		
Department	AXXXXXX-Departmental Name		
DPA	DPA Name		
Phase 1 Start Date	Date		
Phase 1 End Date	Date		
Phase 1: Business Days	Count of Business Days		
Phase 2 Start Date	Date		
Phase 2 End Date	Date		
Phase 2: Business Days	Count of Business Days		

	Total Asset Count	Federally Titled Count	University Titled Count	Total Asset Costs	Federal Costs		University Costs
Total Assets	156	4	152	\$ 6,024,519.65	\$ 34,910.6	\$	5,989,608.97
Phase I Scanned Results	131	2	129	\$ 5,214,445.06	\$ 17,455.3	4 \$	5,196,989.72
Phase 2 Manual Results	17	2	15	\$ 697,151.59	\$ 17,455.3	4 \$	679,696.25
Loaned Assets (Not Applicable to Physical							
Inventory)	1	0	1	\$ 23,113.00	\$ -	\$	23,113.00
Disposed Assets	7	0	7	\$ 89,810.00	\$ -	\$	89,810.00
Total Unaccounted Items	0	0	0	\$ 0.00	\$ -	\$	0.00

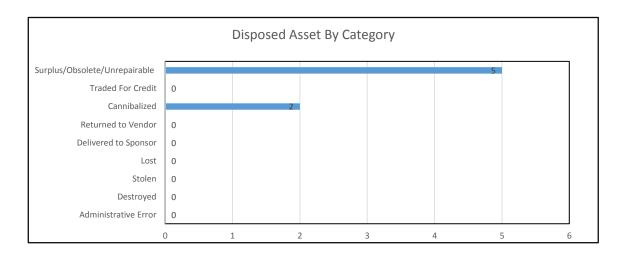


## FY18 Inventory Results: Asset Changes & Dispositions

Asset Change Category	Asset Change Count	Percentage of Total Changes		
Building Change	2	11%		
Room Change	17	89%		
Responsible Party Change	0	0%		
Custody Change	0	0%		
Total Changes	19	100%		



Asset Disposal Category	Asset Disposal Count			
Surplus/Obsolete/Unrepairable	5			
Traded For Credit	0			
Cannibalized	2			
Returned to Vendor	0			
Delivered to Sponsor	0			
Lost	0			
Stolen	0			
Destroyed	0			
Administrative Error	0			
Total Disposals	7			



LISTING OF DISPOSED ASSET								
INVENTORY NUMBER	COST	IN SERVICE DATE	NBV	DISPOSAL DATE	DISPOSAL REASON	ITEM DESCRIPTION		
					SUPPLUS ORSOLETE	MAGNET MODERATE FIELD A.C. MAGNETIC FIELDCOMPENSATION SYSTEM, DUPLICATE DECAL SENT 03/14/2003		
Inventry Number	\$ -	Date	\$ -	Date	UNREPAIRABLE	03/14/2003		